

BRIGGS

INSTALLATION MANUAL

LED 700mA 110V - 240V 3000K

BM — 1 x 9W LED (Integral)

SM — 1 x 16W LED (Integral)

MM − 1 x 18W LED (Integral)

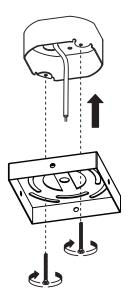
 $\mathbf{GM} - 1 \times 25 \text{W LED (Integral)}$



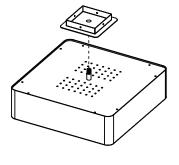
IMPORTANT

Always shut off power before cleaning and maintanence.

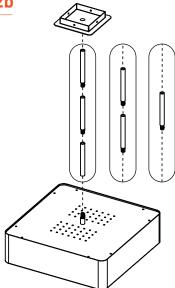
1



2a



2b



3



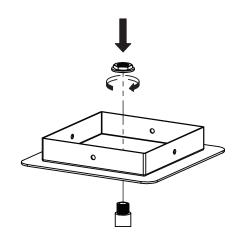
All products are manufactured to meet or exceed North American standards C22.2-250, UL 1598, C22.2-12, C22.2.9, UL 153.

All preparation for installation of fixture is to be provided by the end user.

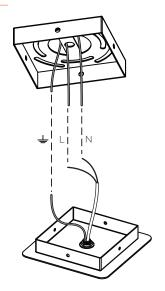
The description and measurements on this drawing are for information purposes only.

VISO © 2018 All rights reserved.

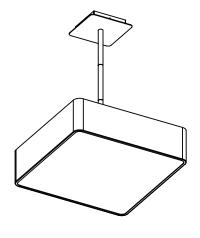




4



5





BRIGGS

MOUNTING LAYOUT

4MM



IMPORTANT

Always shut off power before cleaning and maintanence.

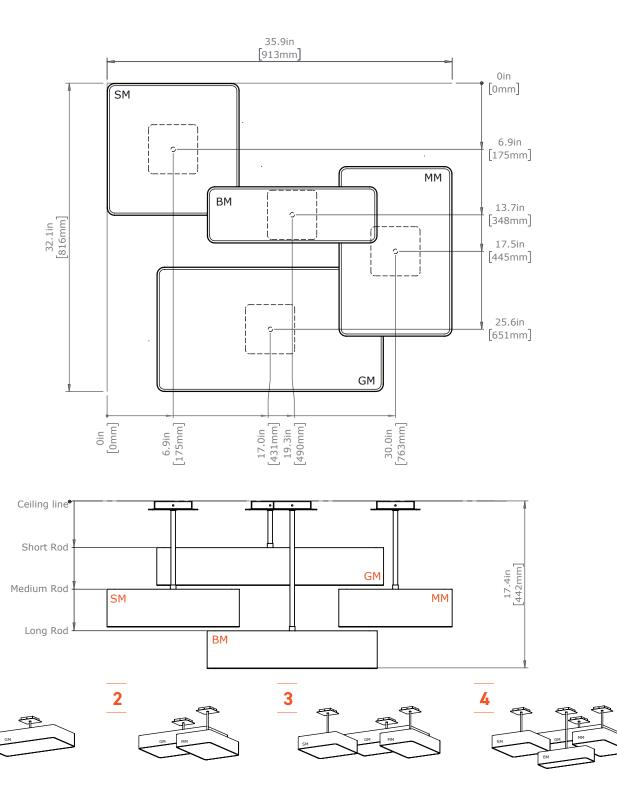


All products are manufactured to meet or exceed North American standards C22.2-250, UL 1598, C22.2-12, C22.2.9, UL 153.

All preparation for installation of fixture is to be provided by the end user.

The description and measurements on this drawing are for information purposes only.

VISO © 2018 All rights reserved.





BRIGGS

MOUNTING LAYOUT

7MM



IMPORTANT

Always shut off power before cleaning and maintanence.



All products are manufactured to meet or exceed North American standards C22.2-250, UL 1598, C22.2-12, C22.2.9, UL 153.

All preparation for installation of fixture is to be provided by the end user.

The description and measurements on this drawing are for information purposes only.

VISO © 2018 All rights reserved.

